# AKTUELLE THERAPIE DER HARNINKONTINENZ

M. Haydter

Wr. Neustadt

#### Inkontinenz

- Jeglicher unwillkürlicher/ungewollter Harnverlust
- Einteilung nach Art und Schwergrad
  - ➤ Stamey Grad 1-3
  - > am besten anhand des Kurzzeitpad oder 24 h Pad- Testes

# Inkontinenz - Epidemiologie

Weite Variation je nach Erhebung u. Datenlage – It. der Europäischen Urologischen Gesellschaft sind

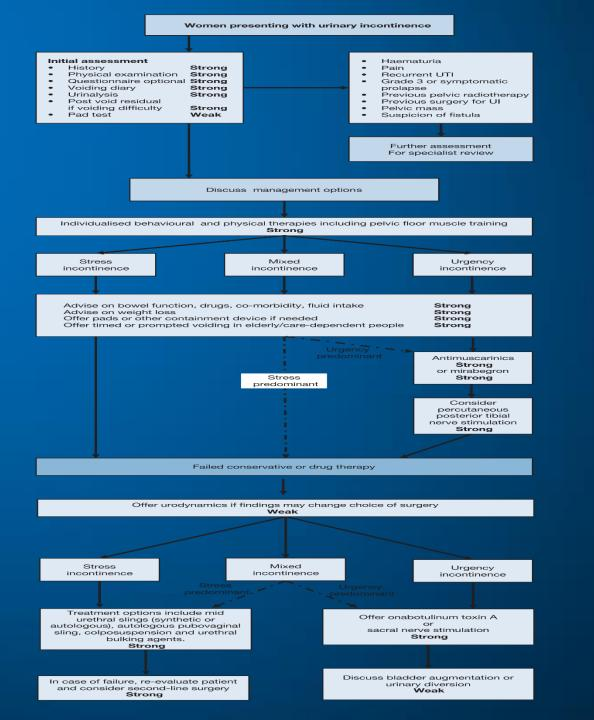
5-69% der Frauen und 1 – 39 % der Männer betroffen

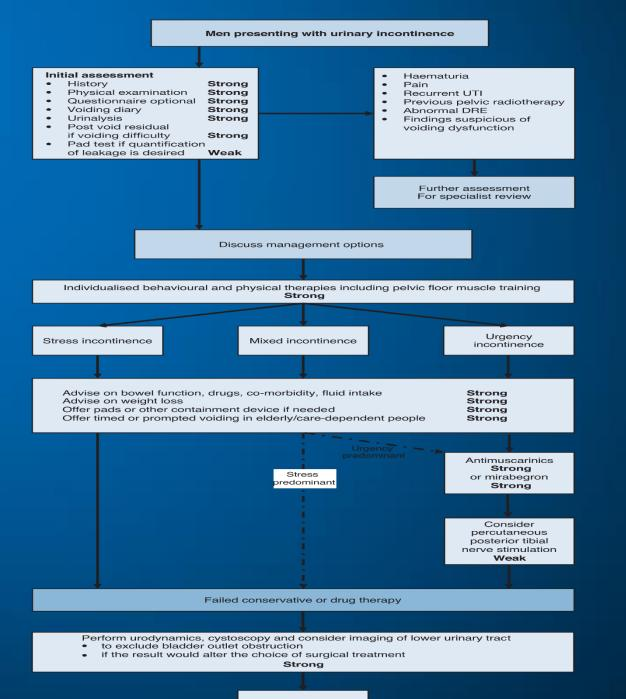
#### INKONTINENZARTEN

Belastungsharninkontinenz

Mischinkontinenz

Überaktive Blase "nass" (Dranginkontinenz)





# Belastungsharninkontinenz

1st line: Konservative Therapiemassnahmen

Lifestyle Modifikation und physikalische Therapie (Beckenbodentraining)

# Lebensstilmodifikation

Recommendations	Strength rating
Encourage overweight and obese adults with UI to lose weight and maintain weight loss.	Strong
Advise adults with UI that reducing caffeine intake may improve symptoms of urgency and frequency but not incontinence.	Strong
Review type and amount of fluid intake in patients with UI.	Weak
Provide smoking cessation strategies to patients with UI who smoke.	Strong

# Beckenbodentraining

Summary of evidence	LE
Pelvic floor muscle training (PFMT) for women with UI	
Pelvic floor muscle training is better than no treatment for improving UI and QoL in women with SUI and MUI.	1
Higher-intensity, supervised treatment regimes, and the addition of biofeedback, confer greater benefit in women receiving PFMT.	1
Short-term benefits of intensive PFMT are not maintained at fifteen-year follow-up.	2
Pelvic floor muscle training commencing in the early postpartum period improves UI in women for up to twelve months.	1
Pelvic floor muscle training for post-prostatectomy UI	
Pelvic floor muscle training appears to speed the recovery of continence following radical prostatectomy.	1b
Pelvic floor muscle training does not cure UI in men post radical prostatectomy or transurethral prostatectomy.	1b
There is conflicting evidence on whether the addition of bladder training, ES or biofeedback increases the effectiveness of PFMT alone.	2
Pre-operative PFMT does not confer additional benefit to men undergoing radical prostatectomy.	1b

# Verhaltens-/phys. Therapie

Recommendations	Strength rating
Offer prompted voiding for adults with UI who are cognitively impaired.	Strong
Offer bladder training as a first-line therapy to adults with UUI or MUI.	Strong
Offer supervised intensive PFMT, lasting at least 3 months, as a first-line therapy to all women with SUI or MUI (including the elderly and post-natal).	Strong
Offer instruction on PFMT to men undergoing radical prostatectomy to speed recovery from UI.	Strong
Ensure that PFMT programmes are as intensive as possible.	Strong
Do not offer ES with surface electrodes (skin, vaginal, anal) alone for the treatment of stress UI.	Strong
Do not offer magnetic stimulation for the treatment of UI or overactive bladder in adult women.	Strong
Consider PTNS as an option for improvement of UUI in women who have not benefited from antimuscarinic medication.	Strong

# Belastungsharninkontinenz - Pharmakotherapie

Recommendations	Strength rating
Offer Duloxetine in selected patients with symptoms of SUI when surgery is not indicated.	Strong
Duloxetine should be initiated and withdrawn using dose titration because of high risk of adverse event.	Strong

#### **Duloxetin - Wirkmechanismus**

- (SSRI-Hemmer) bei Belastungsharninkontinenz

 wirkt am Seitenhorn der Rückenmarkes (Nucleus ONUF) und erhöht dort durch Stimulation des Sympathikus den Tonus des Beckenbodens

# Unkomplizierte Belastungsharninkontinenz – operative Therapie bei Frauen

Recommendations	Strength rating
Offer a MUS, colposuspension or autologous fascial sling to women with uncomplicated SUI	Strong
Inform women of the unique complications associated with each individual procedure.	Strong
Inform women who are being offered a single-incision sling that long-term efficacy remains uncertain.	Strong
Inform women undergoing colposuspension that there is a longer duration of surgery, hospital stay and recovery, as well as a high risk of development of pelvic organ prolapse and voiding dysfunction post-operatively.	Strong
Inform older women with SUI about the increased risks associated with surgery, including the lower probability of success.	Weak
Inform women that any vaginal surgery may have an impact on sexual function, which is generally positive.	Weak
Only offer new devices, for which there is no level 1 evidence base, as part of a structured research programme.	Strong
Only offer adjustable MUS as a primary surgical treatment for SUI as part of a structured research programme.	Strong
Offer bulking agents to women with SUI who request a low-risk procedure with the understanding that repeat injections are likely and long-term durability is not established.	Strong

# Belastungsharninkontinenz – operative Therapie bei Frauen

 Künstliche Bänder zur Unterstützung des Beckenbodens (retropubisch oder transvaginal)

Raffungsverfahren zur Stabilisierung (Kolposuspension nach BURCH)

Künstlicher Schliessmuskel

# Komplizierte Belastungsharninkontinenz – operative Therapie bei Frauen

Recommendations	Strength rating
Management of complicated SUI should only be offered in expert** centres.	Weak
The choice of surgery for recurrent SUI should be based on careful evaluation of the individual patient including multichannel urodynamics and imaging as appropriate.	Weak
Inform women with recurrent SUI that the outcome of a surgical procedure, when used as a second-line treatment, is generally inferior to its use as a first-line treatment, both in terms of reduced efficacy and increased risk of complications.	Weak
Consider secondary synthetic sling, colposuspension or autologous sling as first options for women with complicated SUI.	Weak
Inform women receiving AUS or ACT© that although cure is possible, even in expert centres, there is a high risk of complications, mechanical failure or a need for explantation.	Weak

### Pelvic Organ Prolaps und Belastungsinkontinenz

Recommendations for women requiring surgery for bothersome pelvic organ
prolapse who have symptomatic or unmasked SUI

Strength rating

Offer simultaneous surgery for pelvic organ prolapse and SUI.

Strong

Inform women of the increased risk of adverse events with combined surgery compared to prolapse surgery alone.

Strong

Recommendations for women requiring surgery for bothersome pelvic organ prolapse who do not have symptomatic or unmasked SUI

Inform women that there is a risk of developing de novo SUI after prolapse surgery.

Strong

Warn women that the benefit of surgery for SUI may be outweighed by the increased risk of adverse events with combined surgery compared to prolapse surgery alone.

Strong

# Belastungsharninkontinenz – operative Therapie bei Männern

Recommendations	Strength rating
Offer duloxetine only to hasten recovery of continence after prostate surgery but inform the patient about the possible adverse events and that its use is off label for this indication in most European countries.	Weak
Only offer bulking agents to men with mild post-prostatectomy incontinence who desire temporary relief of incontinence symptoms.	Weak
Do not offer bulking agents to men with severe post-prostatectomy incontinence.	Weak
Offer fixed slings to men with mild-to-moderate* post-prostatectomy incontinence.	Weak
Warn men that severe incontinence, prior pelvic radiotherapy or urethral stricture surgery, may worsen the outcome of fixed male sling surgery.	Weak
Offer AUS to men with moderate-to-severe post-prostatectomy incontinence.	Weak
Implantation of AUS or ProACT© for men should only be offered in expert centres.	Weak
Warn men receiving AUS or ProACT© that, although cure can be achieved, even in expert centres, there is a high risk of complications, mechanical failure or a need for explantation.	Weak
Do not offer non-circumferential compression device (ProACT©) to men who have had pelvic radiotherapy.	Weak

#### Überaktive Blase mit Inkontinenz

First line Therapie sind konservative Massnahmen

- Lifestylemodifikation
- Verhaltenstherapie
- Beckenbodentraining

# Lebensstilmodifikation

Recommendations	Strength rating
Encourage overweight and obese adults with UI to lose weight and maintain weight loss.	Strong
Advise adults with UI that reducing caffeine intake may improve symptoms of urgency and frequency but not incontinence.	Strong
Review type and amount of fluid intake in patients with UI.	Weak
Provide smoking cessation strategies to patients with UI who smoke.	Strong

# Verhaltens-/phys. Therapie

Recommendations	Strength rating
Offer prompted voiding for adults with UI who are cognitively impaired.	Strong
Offer bladder training as a first-line therapy to adults with UUI or MUI.	Strong
Offer supervised intensive PFMT, lasting at least 3 months, as a first-line therapy to all women with SUI or MUI (including the elderly and post-natal).	Strong
Offer instruction on PFMT to men undergoing radical prostatectomy to speed recovery from UI.	Strong
Ensure that PFMT programmes are as intensive as possible.	Strong
Do not offer ES with surface electrodes (skin, vaginal, anal) alone for the treatment of stress UI.	Strong
Do not offer magnetic stimulation for the treatment of UI or overactive bladder in adult women.	Strong
Consider PTNS as an option for improvement of UUI in women who have not benefited from antimuscarinic medication.	Strong

#### Überaktive Blase mit Inkontinenz

Medikamentöse Therapie (2nd line)

Antimuskarinika

- β3-Agonist
- Topisches Östrogen bei Frauen

# Überaktive Blase mit Inkontinenz

Recommendations	Strength Rating
Offer antimuscarinic drugs for adults with UUI who failed conservative treatment.	Strong
Consider extended release formulations of antimuscarinics drugs, whenever possible.	Strong
If an antimuscarinic treatment proves ineffective, consider dose escalation or offering an alternative antimuscarinic formulation, or mirabegron, or a combination.	Strong
Encourage early review (of efficacy and side effects) of patients on antimuscarinic medication for UUI.	Strong

#### Antimuskarinika

Wirken über muskarinerge Rezeptoren (v.a. M2 u. M3)

Typische antimuskarinerge NW (Mundtrockenheit, Obstipation)

 Nur 10 % der Patienten bleiben deshalb langfristig bei der medikamentösen Therapie

#### Antimuskarinika

Kein Vorteil bzgl. Wirkung für ein bestimmtes Präparat

- Cave zentrale NW (v.a. bei Demenz!) hier am ehesten Trospiumchlorid (nicht liquorgängig)
- Vorteil für Solifenacin: M2/M3 selektiv

# Mirabegron

- Wirkmechanismus über Aktivierung des Sympathikus über betaadrenerge Rezeptoren am Detrusor
- Bei Versagen der antimuskarinergen Therapie
- Nebenwirkungen sind u.a. Bluthochdruck und Nasopharyngitis
- · Keine negativen kognitiven Auswirkungen für ältere Patienten

# Östrogen

Recommendations	Strength rating
Offer long-term vaginal oestrogen therapy to post-menopausal women with UI and symptoms of vulvo-vaginal atrophy.	Strong
In women with a history of breast cancer, the treating oncologist should be consulted.	Weak
For women taking oral conjugated equine oestrogen as hormone replacement therapy who develop or experience worsening UI, discuss alternative hormone replacement therapies.	Strong
Advise women who are taking systemic oestradiol who suffer from UI that stopping the oestradiol is unlikely to improve their incontinence.	Strong

#### Überaktive Blase mit Inkontinenz

Operative Therapie (3rd line)

Sacrale Neuromodulation

Intravesicale Botox-Injektion

# Überaktive Blase mit Inkontinenz

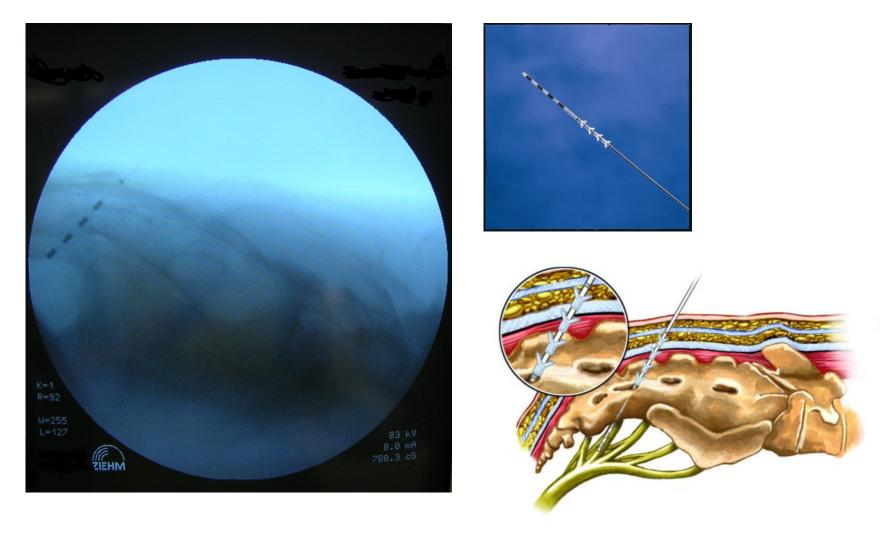
Recommendations	Strength rating
Offer sacral nerve modulation to patients who have UUI refractory to antimuscarinic therapy.	Strong
Offer bladder wall injections of onabotulinum toxin A (100 U) to patients with UUI refractory to conservative therapy (such as PFMT and/or drug treatment).	Strong
Warn patients of the limited duration of response, risk of UTI and the possible prolonged need to self-catheterise (ensure that they are willing and able to do so).	Strong

#### Sacrale Neuromodulation

 Stimulierung der Hinterwurzeln des Sakralmarkes über spezielle Elektroden, die in die Neuroforamina eingebracht werden (meist S3, manchmal S2 oder S4)

Weltweit > 160 000 behandelte Patienten

#### **Tined Lead Position**



active electrode mostly at the ventral edge of the OS Sacrum

#### Sacrale Neuromodulation



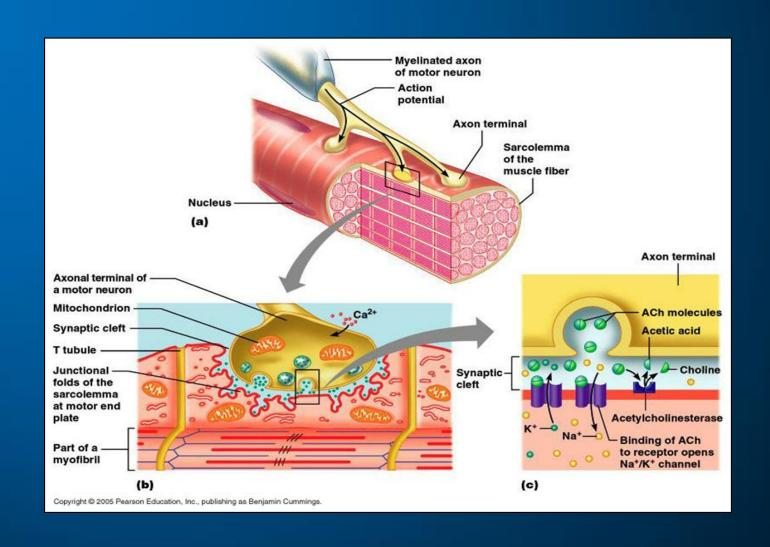
- Elektrische Stimulation von afferenten somatischen Nerven über das sacrale Rückenmark (vorzugweise S3 Hinterwurzel)
- Ziel ist die Modulation unwillkürlicher abnormer Reflexe des unteren Harntraktes und Wiederherstellung der Harnkontrolle

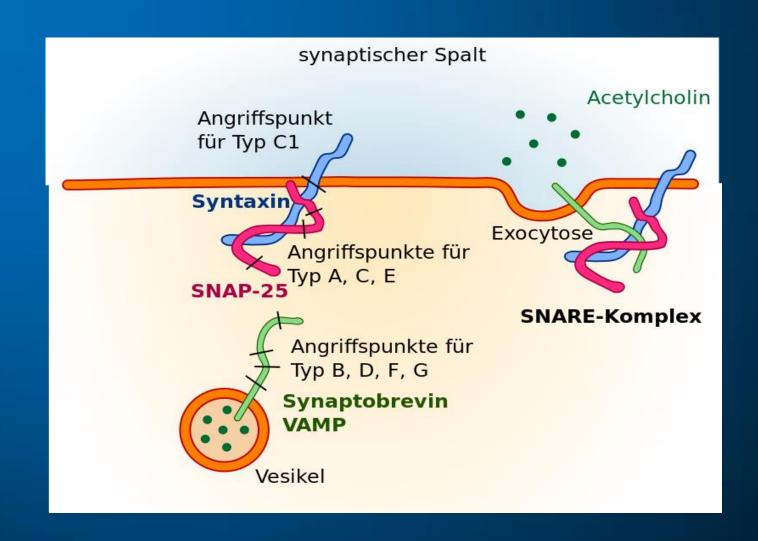
# Sacrale Neuromodulation



Synapsenblockade an d. motorischen Endplatte

- Wirkung auf efferente und afferente Nerven
- Wirkungseintritt nach 1-2 Wochen
- · Wirkdauer ca. 9 Monate (glatte Muskulatur)





- Als Nebenwirkung kommt es häufig zur Restharnbildung
- Dieser Effekt ist mit dem Abklingen der Wirkungs des Toxins reversibel

 Patienten sollten vor der Injektion im Umgang mit dem Einmalkatheterismus eingeschult und postoperativ auf etwaige Restharnbildung untersucht werden

#### Mischinkontinenz

	Recommendations				
--	-----------------	--	--	--	--

Treat the most bothersome symptom first in patients with MUI.

Warn women that surgery for MUI is less likely to be successful than surgery for SUI alone.

Inform women with MUI that one single treatment may not cure UI; it may be necessary to treat other components of the incontinence problem as well as the most bothersome symptom.

Strength rating

Weak

Strong

Strong

#### **Ultima Ratio**

In Einzelfällen bei Versagen aller anderen Therapieformen

Supravesicale Harnableitung

Blasenaugmentation

# Vielen Dank für die Aufmerksamkeit